# **AMORIM**

# Corticeira Amorim FY2022



#### Purchase of Herdade de Rio Frio

A total investment of 51.4 M€ in the acquisition of a set of assets in the agroforestry sector, exceeding 5,100 hectares.


Corticeira Amorim plans to improve the productivity of Herdade de Rio Frio by increasing the tree density of this unique cork oak forest. This acquisition expands Corticeira Amorim's area of intervention with important scale and operational gains.



# Acquisition of a 50% stake in SACI

The main activity of the Turinbased group is producing and selling wirehoods for sparkling wines.

Corticeira Amorim emerged as a natural partner, aiming to create a strong unity of intentions. With this deal, totalling 49 M€, Corticeira Amorim has acquired a significant stake in a group with a strong product portfolio, an outstanding customer base and a high level of prestige in the international market.




# Participant in UN Global Compact

This UN voluntary initiative brings together organisations whose strategies, activities and operations are aligned with universal principles of human rights, labour practices, environmental protection and anticorruption.

Corticeira Amorim is committed to ensuring that the UN Global Compact initiative and its principles, form an integral part of its corporate strategy, culture and day-to-day operations.







#### Amorim Cork celebrates its 100th anniversary

### The world's oldest cork stopper plant in continuous operation.

The cork stopper business unit continues to pursue its goal to unite tradition and innovation, based on a unique legacy that allows it to go even further. Between its expertise and cutting-edge outlook, incorporating state-of-the-art technologies that enhance the perfection of Nature contained in a cork stopper.







# Korko – ecological, safe and natural cork toys

An innovative response to the growing demand for toys made from natural raw materials, that are more durable and promote children's creative development, playful learning and skill training.

Amorim Cork Composites and Hape Holding AG, the world's leading producer of wooden toys, joined expertise to explore the global market for cork-based toys.

Nominated for the German Sustainability Design Award 2022.



# Cork Oak Tree Planting Day

Around 150 volunteers teamed up and installed more than 3,000 cork oak trees at Quinta Grande (Coruche).

A joint effort between Amorim, Quercus and Floresta Comum that, since 2011, planted 27,500 autochthonous trees in Portugal.





# Monocab: a sustainable vehicle conceived to improve mobility

This project aims to offer a second life to existing railway lines in Germany's rural areas. The use cork on the floor which endows lightness and comfort while helping to reduce the environmental footprint of this new means of transport.

The MONOCABs, a compact and autonomous monorail vehicle, is an example of the ongoing revolution in the mobility sector and of the role that cork can play in this paradigm shift, offering a countless range of technical and sustainability attributes.



# Cork in Renault's new electric vehicles

Mobilize, Renault Group's new urban mobility brand, integrates cork in the seats and panels of the new vehicles.

Cork components developed by Amorim Cork Composites contribute to a unique, ground-breaking and innovative design, while increasing the levels of sustainability and reinforcing circular economy practices.



Best Tradable Goods
Company in the Export
and Internationalisation
Awards

Amorim Top Series received the Large Companies - Tradable Goods award in the 2022 edition of the Export and Internationalisation Awards, organised by Novo Banco and Jornal de Negócios.

António Rios de Amorim, CEO of Corticeira Amorim, expressed his satisfaction with the award and highlighted the key strengths of Amorim Top Series, which supplies deluxe capsulated stoppers to the global spirits industry.



#### Corticeira Amorim distinguished at the Iberian Equity Awards

Organized by the AERI Asociación Española para las Relaciones con Inversores and based upon Institutional Investor's research and methodology, these awards recognize Spanish and Portuguese investor relations best practices.

Corticeira Amorim was distinguished in the following categories in the small caps segment (Portugal): Most Improved ESG Program, Best IR Team, Overall Corporate Winner and Best IR Professional.

11







Eco3 wins the BIG SEE Tourism Design Award

Micro Macro Exhibition

Forestry Engineering Scholarships

Conceived by António Fernandes, based in a sustainable tourism vision, the Ecocubos made of wood and cork by Corticeira Amorim, got their inspiration from Portuguese shepherds' huts and are entirely dismountable, allowing temporary stays in unexpected places.

An immersive cork insulated art installation by Ryoji Ikeda displayed at Serralves.

Read more

Corticeira Amorim fosters scientific knowledge in a growing strategic area for the Montado, in a partnership with other forestry players (a total of 22 scholarships). Read more

12

Read more







World Finance Magazine's Sustainability Awards

Corticeira Amorim won first prize in the "Wine products industry, a distinguishing for the fourth consecutive year.

Read more

AEP Sustainability
Prize

Amorim Cork was awarded the Sustainable Company Prize by AEP, the Portuguese Business Association.

Read more

Porto Climate Pact

Corticeira Amorim made a commitment to join efforts with Porto's City Council in order to build a more sustainable, resilient, fair and carbon neutral future (EU Mission Programme - "Climate Neutral and Smart Cities by 2030").

13

Read more







Amorim Academy celebrates its 30th anniversary

Founded in France, this international organisation created by Amorim, encourages research in winemaking, knowledge about wine and innovation in winegrowing practices.

Read more

42porto

Corticeira Amorim has become corporate partner of 42porto, a philanthropic financing system, promoting differentiation and inclusivity.

Read more

ARTEMIS

New space era with cork

NASA begins a new cycle of missions to the Moon with a rocket coated with Corticeira Amorim's cork.

14

Read more







Neutrocork Xpür has a Negative Carbon Balance

Independent study\* conducted by PwC concluded that the microgranulated stopper produced using Xpür has a -393g CO2eq carbon balance.\*\*

Read more

Amorim's NRT®62 has a Negative Carbon Balance

Independent study\* conducted by EY revealed that the carbon balances\*\* of Amorim's NRT®62 cork components are of -11.8kg CO2eq/m2 (without a vapour barrier) and of -10.5kg CO2 eq/m2 (with a vapour barrier).

Read more

"Rolha a Rolha, Semeie a Recolha"

Corticeira Amorim is a partner of this pilot project to collect and recycle cork stoppers developed by Quercus, LIPOR, and Maia Ambiente.

15

Read more

<sup>\*</sup> Life cycle assessment using a cradle-to-gate approach

<sup>\*\*</sup>Considering sequestration in the cork oak forest and emissions associated with the production of the product







Walking on cork at Westminster Chapel

The newly refurbished building includes a sustainable cork solution by Amorim Cork Flooring.

Read more

Rose Garden at Serralves

One of the most iconic rose gardens in the world blooms in safety and sustainability.

Read more

Sobreiras - Alentejo Country Hotel

The perfect blend of nature and well-being.

16

Read more







Solar Park in the Alqueva reservoir

Launch of Go4cork
Blend with Nike Grind

Google's first store distinguished in the NYCxDESIGN Awards

store is the perfect symbiosis

between nature and technology.

Located in New York, Google's first

17

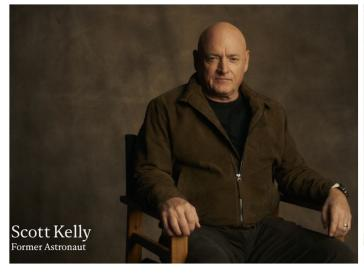
Set in a hydroelectric dam, this floating solar park will supply a third of the energy needs of Moura and Portel, two neighboring villages that make for 25% of the region's consumers.

Amorim Cork Composites launched a new underlayment containing Nike Grind materials.

Read more

Read more

Read more







Walk on Amazing

The latest global campaign from Amorim Cork Flooring invited NASA's Scott Kelly to walk on a cork surface that mimics walking on Mars.

Read more

NEYA Porto Hotel

The first hotel in Portugal to receive LEED GOLD certification showcases Amorim cork solutions.

Read more

Fórum da Maia's green roof

Based on expanded cork
agglomerates, this cultural center's
ecologically designed green roof is
part of a project called "Green Urban
Living", academic research
programme funded by the European
Commission, with the collaboration
of Amorim Cork Insulation.

18

Read more







Rolls-Royce

The Three Graces

FLASHBACK Carrilho da Graça

The Spirit of Innovation,
Rolls-Royce's fastest all-electric
plane, uses cork from Amorim Cork
Composites as the insulation lining
for its battery case.

Read more

A work by the Portuguese artist Pedro Cabrita Reis that is being exhibited in the Tuileries Garden at the Louvre Museum.

Read more

An exhibition based on the archive collection of more than 40 years of the Portuguese architect's work deposited in Casa da Arquitectura. It includes the Lisbon Cruise Terminal, an architectural project that uses a light white concrete obtained from incorporating cork aggregates.

19

Read more

# **AMORIM**

### Consolidated Results

# Highlights

Sales surpassed 1 B€, for the first time in the history of the company

Strong performance of SACI Group, contributing with 117 M€ to sales

**Stable EBITDA margin at 16.1%,** despite inflationary headwinds from energy prices and raw material prices

**Net Profit exceeded 98 M€,** an increase of 32%

**Net Debt increases to 129 M€** and Net Debt/EBITDA to 0.8x

Proposal to distribute a dividend of €0.20 per share



**AMORIM** 

FY22

# Highlights

**Acquisition of Herdade de Rio Frio,** a key milestone in the Forestry Intervention Programme

**Increased Employee benefits,** improving coverage of Health Insurance Plan and extending variable compensation to all

Sustainable Financing totalled 86 M€, with two new Green Commercial Paper Programmes during the year

Improved engagement and transparency, disclosing the Board of General Meeting Regulation, the Remuneration Policy and the Whistleblower System



# Major Acquisitions

#### January: 50% of SACI Group

- Leading producer of wirehoods in the world; wide product range that also includes wire caps and cords, closures for wine and champagne industries, and technical support to the cellars,
- Total amount: 48.7 M€;

#### June: 50% of Cold River's Homestead

- Set of assets allocated to agroforestry sector that constitutes part (3,300 ha) of Herdade de Rio Frio,
- Increase of total stake to 100%,
- Total amount: 14.6 M€;

#### July: 10% of Bourrassé

- Increase of total stake to 100%,
- Total amount: 5 M€;

#### August: additional part of Herdade de Rio Frio (1,855ha)

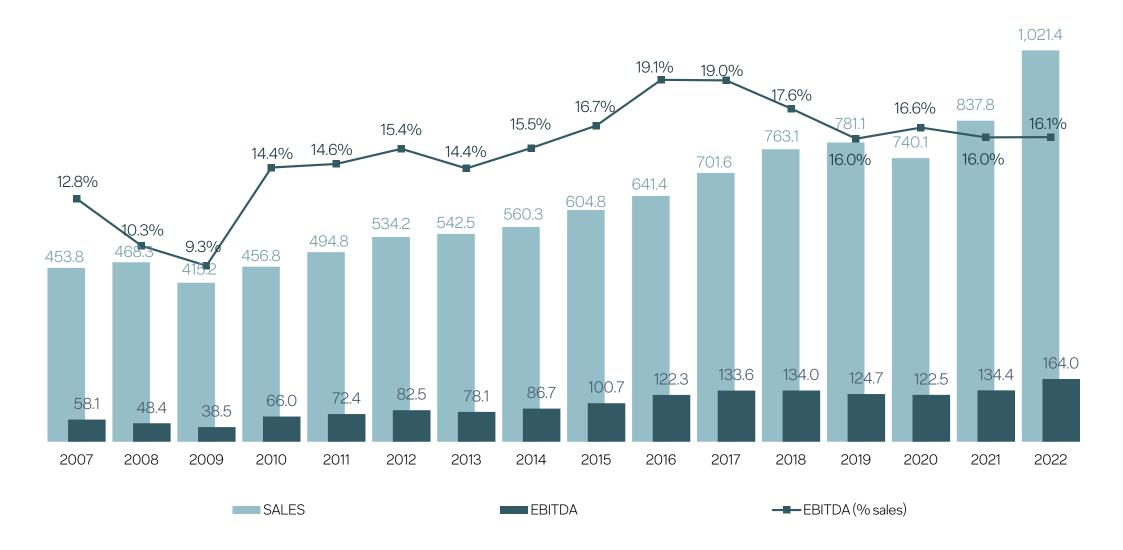
- Set of forestry assets that constitute a part of the Herdade de Rio Frio, adjacent to the properties already owned,
- Total amount: 22.3 M€.







### Sales & EBITDA



Values in million euros.

24

### ESG Performance



# Key Figures

#### Sales increased 21.9% to 1,021.4 M€:

•	Raw Materials:	+6.8%
•	Cork Stoppers:	+27.1%
•	Floor & Wall Coverings:	+7.1%
•	Composite Cork:	+6.7%
•	Insulation:	+9.8%

#### Positive FX impact:

- total impact of 16.9 M€ (FY21: -3.8 M€),
- at constant exchange rates: sales +19.9%;

#### **EBITDA/Sales: 16.1%** (FY21: 16.0%):

- Increased energy and raw materials prices and higher staff costs offset by product mix improvement and higher prices;
- EBITDA totalled 164.0 M€ (+22.0%);

#### Raw Materials + Cork Stoppers: 74% of sales (FY21: 71%):

- Sales: +27.3%
- EBITDA/Sales: 18.8% (FY21: 20.0%);



# Key Figures

**Non-recurrent costs of 0.8 M€** (FY21: 6.4 M€), reflecting the more prudent approach to exposure to Russia, Ukraine and Belarus and restructuring costs, which more than offset the sale of an investment property;

Non-controlling interests totalled 12.2 M€ (FY21: 8.3 M€); SACI's consolidation had an impact of 5.9 M€;

**Net income rose 31.6% to 98.4M€** (FY21: 74.8 M€); positively impacted by a favourable decision related to a tax contingency (11.4 M€); excluding the consolidation of SACI, net income rose 25.0%;

#### **Net debt increased to 129.0 M€** (FY21: 48.1 M€):

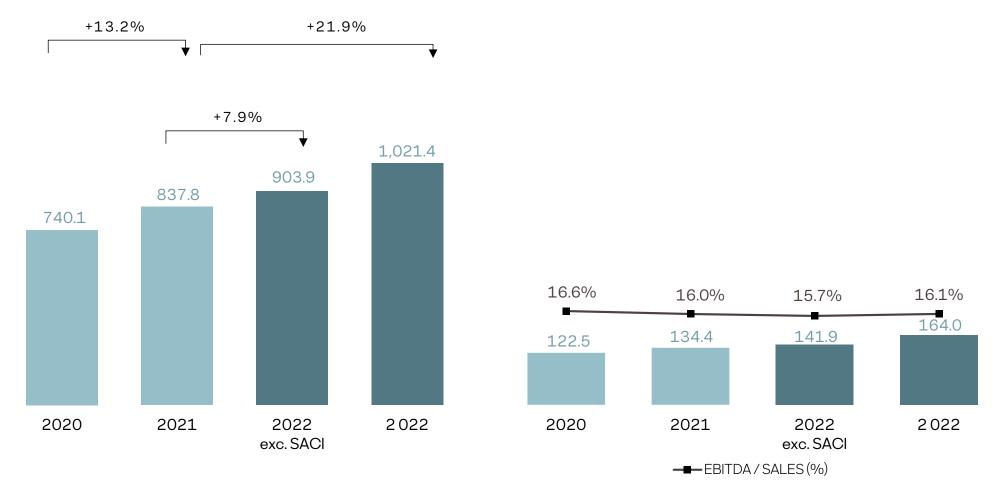
- Acquisitions (90.5 M€), including SACI, Cold River's Homestead and an additional part of Herdade de Rio Frio,
- Capex (76.7 M€),
- Higher NWC needs (48.2 M€),
- Dividends (38.6 M€);

**Dividends:** the Board of Directors will propose the approval of a gross dividend of € 0.20 per share at the upcoming General Shareholders Meeting (April 28).



# Sales

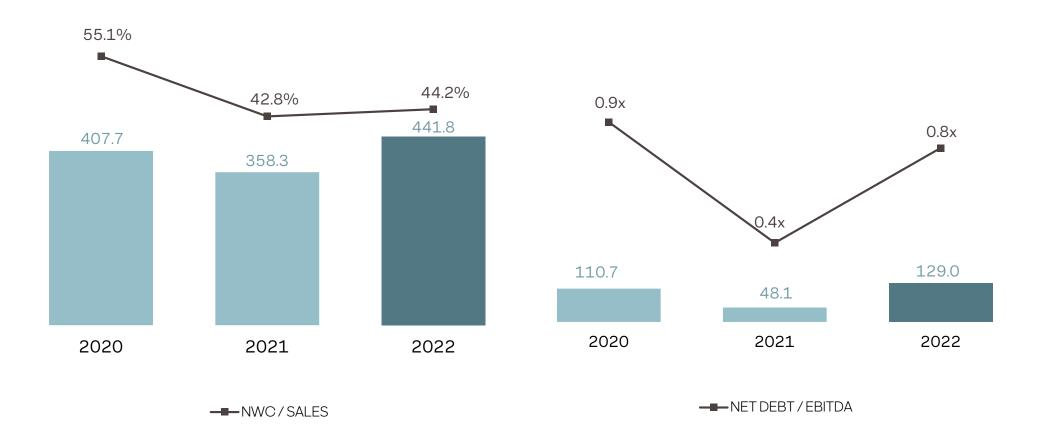
### **EBITDA**



Values in million euros.

# Net Working Capital

### Net Debt



Values in million euros.

Current EBITDA of the last four quarters

# **AMORIM**

### Business Units

# Vertical Integration



**AMORIM** 

#### Raw Materials

#### **Sales**





#### **EBITDA**



#### Sales increased 6.8% to 204.4 M€

Sales growth driven by higher activity levels of other BUs, as cork preparation and disc production continue to contribute positively to performance;

EBITDA margins increased slightly, as better cork yields and an improved sales mix, offset:

- Higher personnel costs,
- Increased electricity and transport costs,
- Higher cork prices;

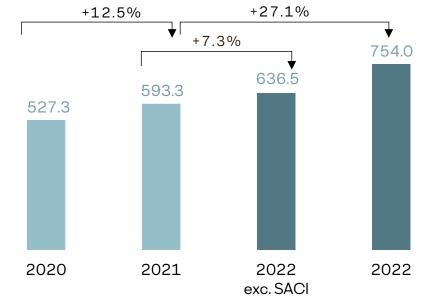
Cork price increases in the 2022 campaign and noticeable inflationary pressures in the secondary market will result in higher cork consumption prices going forward;

As part of the Forestry intervention Program, investments will be made to increase productivity and profitability, specifically in new plantations and in increasing tree density in some areas, in part by using new forestry models, both at Herdade de Rio Frio and Herdade da Baliza.



# Cork Stoppers

#### **Sales**



#### **EBITDA**



#### Sales increased 27.1% to 754.0 M€

Strong sales growth reflecting SACl's consolidation (FY22: 117.5 M€) and sound organic growth (like-for-like sales: +7.3%), largely driven by:

- Improved product mix,
- Price increases,
- Favourable FX;

Favourable FX effect: at constant exchange rates, sales increased by 25.1% (+5.3% excluding SACl's consolidation);

Sales growth in all wine segments and for most categories of cork stoppers; Neutrocok continued to attract strong demand, posting double-digit sales growth;

Positive sales performance in most regions; still wine segment (particularly natural stoppers) penalised by the bottling of high-end wines in the US (impacted by the 2020 wildfires);

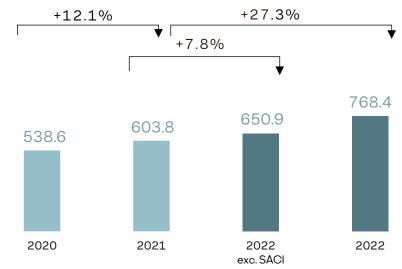
EBITDA margins decline reflected the increase of raw material prices (cork and non-cork), higher operating costs (energy prices, personnel and transport costs) and lower griding yields.



33

## Raw Materials + Cork Stoppers

#### **Sales**



#### **EBITDA**



Values in million euros.





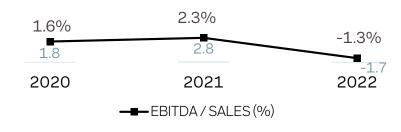
# Floor & Wall Coverings

#### **Sales**





#### **EBITDA**



Values in million euros.

#### Sales increased 7.1% to 132.0 M€

Positive sales evolution supported by mix improvements and price increases; trade products made the biggest contribution to sales growth;

Scandinavia and Portugal showed positive sales performance; sales in Germany, the BUs most important market, impacted by a significant slowdown in the market, particularly noticeable from July;

Recently launched products continued to make an important growth contribution to growth: sales totalled 19.1 M€ (FY21: 14.1 M€);

Further deterioration of EBITDA margins, particularly reflecting the negative impacts from:

- Increased raw materials prices (mostly non-cork),
- · Higher energy prices,
- Increased transport and marketing costs;

Investment in a new Digital Printer will support a portfolio change towards more sustainable and value-added products.



35

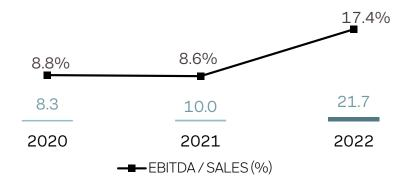
# Composite Cork

#### **Sales**





#### **EBITDA**



Values in million euros.

#### Sales increased 6.7% to 124.6 M€

Sales growth mostly benefited from product mix improvements and pricing, further supported by a strong USD;

Positive performance in most segments, with Aerospace, Heavy Construction, Multi-purpose Seals & Gaskets and Power Industry contributing the most to sales growth; major sales declines in Distributors of Flooring & Related Products and Footwear segments;

Existing partnerships remain an important growth driver, with sales totalling 7.2 M $\in$  (FY21: 6.4 M $\in$ ); Korko, the most recent joint-venture, continued to performance strongly, reflecting the attractiveness of cork-based toys;

Positive product mix performance was the major driver of a strong improvement in profitability, even though this was negatively impacted by increased energy, raw materials and staff costs;

Favourable FX: at constant exchange rates sales would have increased 3.4% and EBITDA margins would have stood at 16.6%.



36


### Insulation Cork

#### **Sales**



12.3	14.5	16.0
2020	2021	2022

#### **EBITDA**



Sales increased 9.8% to 16.0 M€

Robust sales growth mostly driven by prices increases, despite the negative impact on activity levels of programmed plants stoppages;

Positive contribution of grinding yields and industrial efficiency, but EBITDA margins penalised by:

- Higher cork consumption prices,
- Higher operating costs, mainly due to higher energy prices and staff costs,
- A one-off adjustment in inventories;

Expanded insulation corkboard uses only cork as a raw material in its manufacture and is therefore highly sensitive to cork prices and yields of raw materials lots; as long as cork prices remain at high levels, a sustainable recovery of profitability is unlikely;

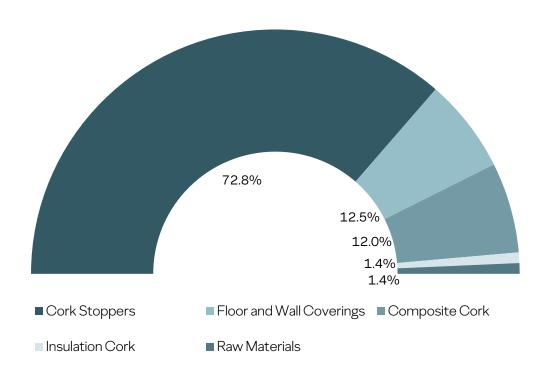
Being a 100% natural product and offering technical performance with virtually unlimited durability, expanded insulation corkboard is especially designed to meet sustainability requirements.




# **AMORIM**

# **Key Financials**

# Sales by Business Unit

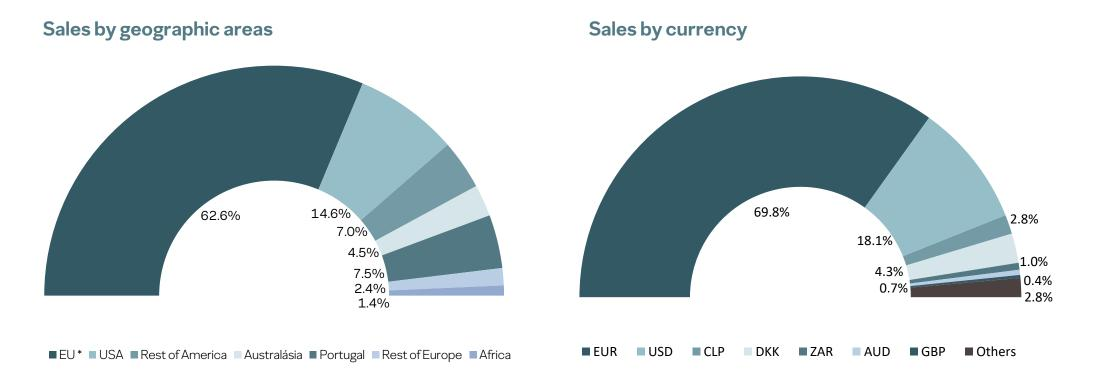


	2020	2021	2022
Raw Materials + Cork Stoppers	71.3%	70.8%	74.2%
Floor and Wall Coverings	14.8%	14.1%	12.5%
Composite Cork	12.5%	13.6%	12.0%
Insulation Cork	1.4%	1.5%	1.4%
	100%	100%	100%



FY22 AMORIM

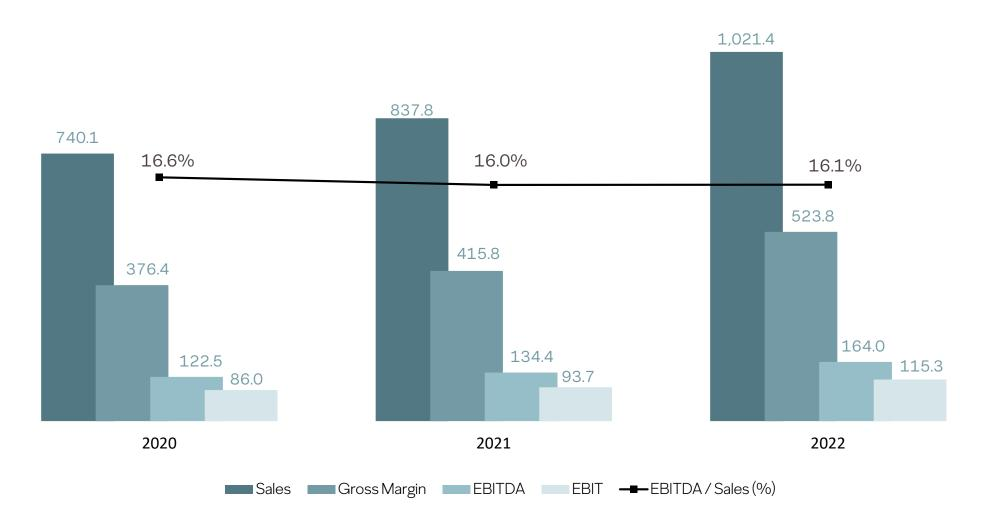
### Sales to more than 100 countries



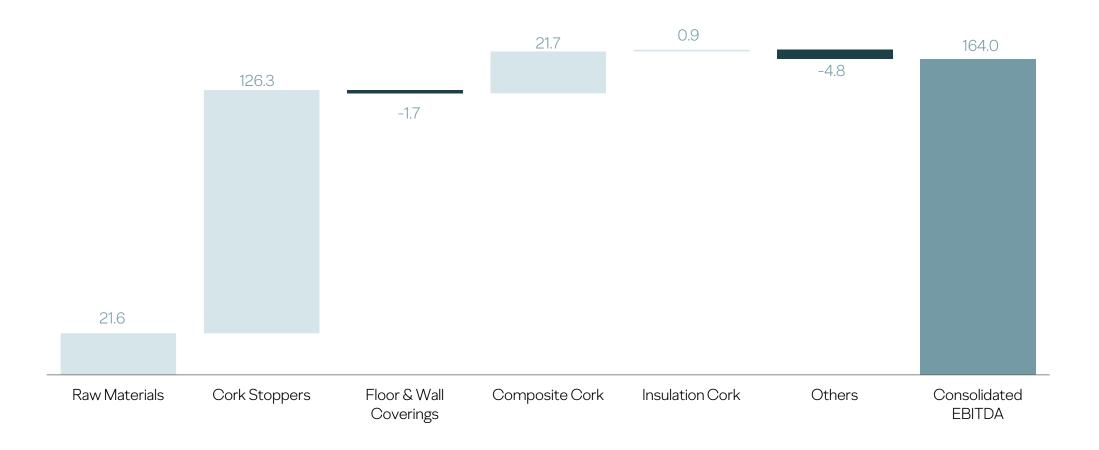
FY2022 AMORIM

40

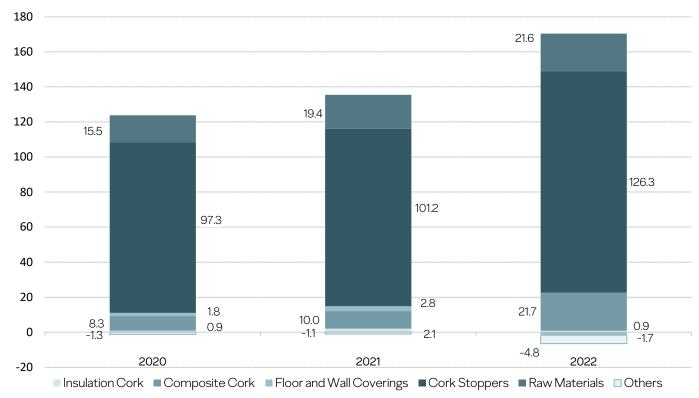
## Sales | Gross Margin | EBITDA | EBIT



# EBITDA by BU




# EBITDA by BU



Values in million euros.

EBITDA/Sales (%)	2020	2021	2022
Raw Materials + Cork Stoppers	21.2%	20.0%	18.8%
Floor and Wall Coverings	1.6%	2.3%	-1.3%
Composite Cork	8.8%	8.6%	17.4%
Insulation Cork	7.1%	14.2%	5.5%
Consolidated	16.6%	16.0%	16.1%



FY22 AMORIM

# Key P&L Figures


			2022	yoy		
	2020	2021	exc. SACI		2022	yoy
Sales	740.1	837.8	903.9	7.9%	1,021.4	21.9%
Gross Margin	376.4	415.8	468.0	12.5%	523.8	26.0%
Operating Costs (incl. depreciation)	290.4	322.2	369.0	14.5%	408.5	26.8%
EBITDA	122.5	134.4	141.9	5.6%	164.0	22.0%
Depreciation	36.5	40.7	42.9	5.2%	48.6	19.4%
EBIT	86.0	93.7	99.0	5.7%	115.3	23.1%
Non-recurrent costs	5.8	-6.4	0.8	-	0.8	-112.6%
Net financial costs	2.1	1.6	2.0	27.5%	2.8	75.6%
Share of (loss)/profit of associates	2.1	3.0	4.8	61.8%	4.8	61.8%
Profit before tax	80.1	101.5	101.0	-0.4%	116.6	14.9%
Income tax	11.5	18.4	1.1	-94.3%	5.9	-67.8%
Non-controlling interest	4.3	8.3	6.4	-22.4%	12.2	47.8%
Net Income	64.3	74.8	93.6	25.1%	98.4	31.6%
			2022	yoy	2022	VOV

			2022	yoy		
	2020	2021	exc. SACI		2022	yoy
Gross Margin/ Sales	50.9%	49.6%	51.8%	+ 214 b.p.	51.3%	+ 165 b.p.
EBITDA / Sales	16.6%	16.0%	<b>15.7%</b>	-34 b.p.	16.1%	+ 1 b.p.
Earnings per share (€)	0.484	0.562	0.703	25.1%	0.740	31.6%

# **Operating Figures**

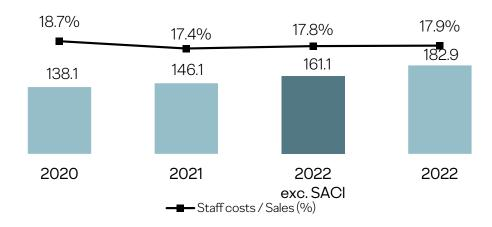


	2020	2021	2022	yoy	2022	yoy
			exc. SA	CI		
External supplies	123.2	142.6	171.4	20.2%	186.5	30.8%
Transports	28.8	33.7	37.0	9.6%	39.4	16.7%
Energy	14.3	26.2	37.9	44.9%	39.9	52.6%
Staffcosts	138.1	146.1	161.1	10.3%	182.9	25.2%
Depreciation	36.5	40.7	42.9	5.2%	48.6	19.4%
Impairments	-0.6	-2.2	-0.6	-	0.2	-
Others	-6.8	-5.0	-5.9	17.6%	-9.8	96.0%
Total Operating Costs (current)	290.4	322.2	369.0	14.5%	408.5	26.8%



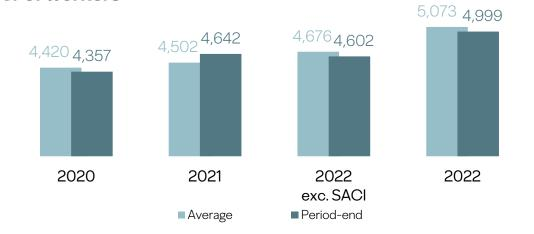
### Staff


### **Staff costs**



Values in million euros.

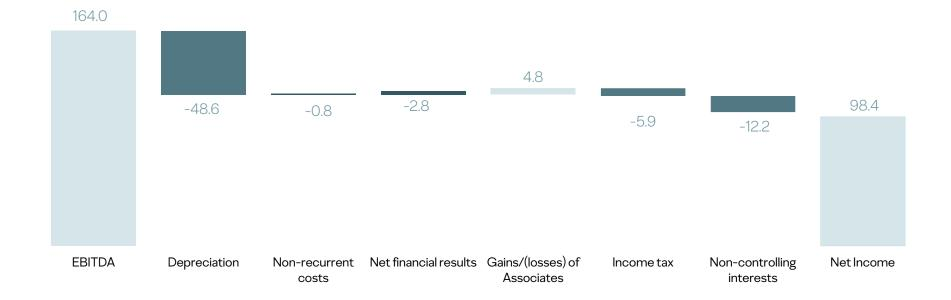
#### **Number of workers**





FY22 AMORIM

### Net Income



### Financial Position

	December 31, 2019	December 31, 2020*	December 31, 2021*	December 31, 2022*
Net Goodwill	13.7	13.7	9.8	18.9
Net Fixed Assets / Intangible Assets / Right of use / Biological assets	295.5	304.1	307.5	420.1
Net Working Capital**	427.4	407.7	358.3	441.8
Other ***	28.6	31.0	61.2	46.2
Invested Capital	765.3	756.6	736.9	926.9
Net Debt	161.1	110.7	48.1	129.0
Share Capital	133.0	133.0	133.0	133.0
Reserves and Retained Earnings	376.5	416.7	462.9	532.6
Non Controlling Interests	30.1	26.9	27.3	79.3
Agreement to acquire non-controlling interests	15.0	10.0	5.0	-
Taxes and Deferred Taxes *****	26.1	33.7	33.3	25.1
Provisions	5.5	4.5	5.5	6.6
Grants ****	18.1	21.0	21.7	21.3
Equity and other sources	604.2	645.9	688.8	797.9

<sup>\*</sup> Final figures according to the approved accounts.

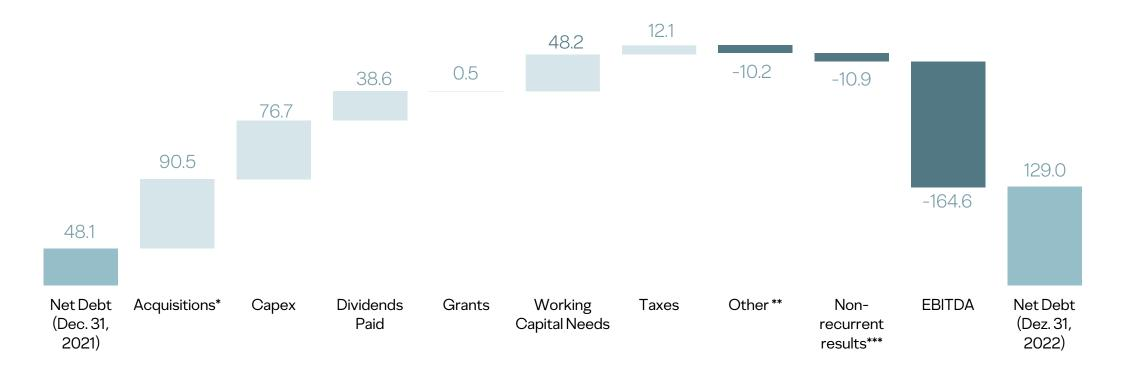
<sup>\*\*</sup> Inventories + accounts receivables - accounts payables + other operating assets/(liabilities).

<sup>\*\*\*</sup> Investment property + Investments in associates + Other non-operating assets/(liabilities).

<sup>\*\*\*\*</sup> Non interest bearing grants (reimbursable and non-reimbursable).

<sup>\*\*\*\*\*</sup> Includes Corporate Income Tax provision, according to IFRIC 23.

### Net Debt



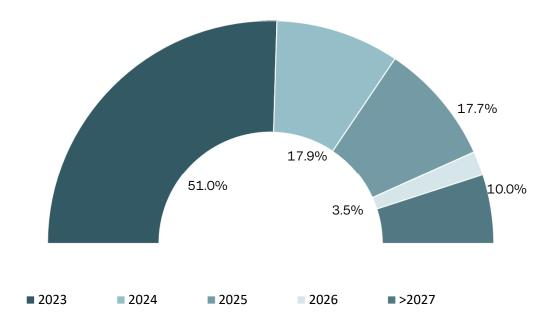
<sup>\*</sup>Reflecting essentially the acquisition of 50% of SACI, the acquisition of 50% of Cold River's Homestead and the acquisition of an additional part of Herdade de Rio Frio.

<sup>\*\*</sup> Includes net cash of SACI (11.4 M€) and of Elfverson – Investimentos e Participações (7.0 M€), the joint-venture established with J.C. Ribeiro.


<sup>\*\*\*</sup> Includes procedures from the plant sale by Industria Corchera (11.7M€) and from the sale of the investment property (4.7M€).

### Debt Profile

### Debt breakdown by maturity



	2018	2019	2020	2021	2022
Fixed	16%	18%	38%	40%	40%
Variable	84%	82%	62%	60%	60%
Sustainable financing	0%	0%	22%	45%	40%
Average cost of debt	1.1%	1.1%	1.0%	0.9%	1.2%
Average maturity	1.7	1.8	2.3	2.4	2.0



FY22 AMORIM 50

### Ratios

	2019	2020	2021	2022
Net Debt / EBITDA *	1.29	0.90	0.36	0.79
EBITDA / Net Interest	88.2	105.7	167.7	148.6
Gearing	29.9%	19.2%	7.7%	17.3%
NWC / Market capitalization	28.4%	26.4%	26.4%	38.1%
NWC / Sales x 360 *	197.0	198.3	154.0	109.3
Free cash flow (FCF)	37.5	90.0	119.5	-139.6
Capex	58.8	44.8	44.0	76.7
Return on invested capital (ROIC) pre-tax	12.5%	11.4%	12.7%	12.4%
Return on invested capital (ROIC)	10.8%	9.8%	10.2%	11.8%
Average Cost of Debt	1.1%	1.0%	0.9%	1.2%

<sup>\*</sup> Current sales and EBITDA of the last four quarters.
FCF = EBITDA - Net financing expenses - Income tax - Capex - NWC variation.
ROIC = Annualized NOPAT / Capital employed (average).



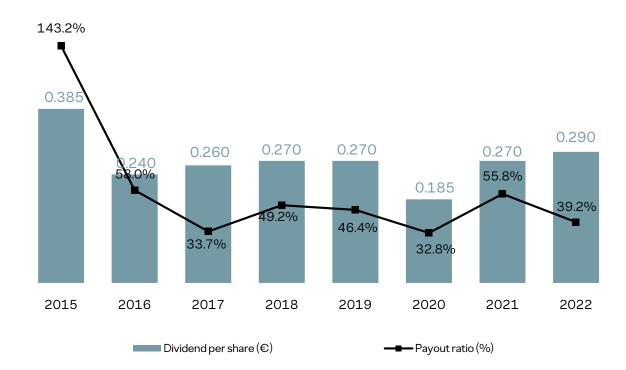
### Dividends

#### Steadily growing Dividend Payment

In 2022, a total of 38.6 M€ was paid out in dividends (2021: 35.9 M€).

The Shareholders General Meeting held on December 5 approved the distribution of free reserves in the amount of € 0.09 per share.

The Board of Directors will propose at the Shareholders General Meeting (April 28) **the distribution of a gross dividend of € 0.20 per share.** 



		2015	2016	2017	2018	2019	2020	2021	2022
Issued shares	Qt.	133,000,000	133,000,000	133,000,000	133,000,000	133,000,000	133,000,000	133,000,000	133,000,000
Year-end close (N-1)	€	3.020	5.948	8.500	10.300	9.000	11.300	11.600	8.720
Earnings per share (N-1)	€	0.285	0.431	0.772	0.549	0.582	0.564	0.484	0.740
Payout	%	143.2%	58.0%	33.7%	49.2%	46.4%	32.8%	55.8%	39.2%
Dividend per share	€	0.385	0.240	0.260	0.270	0.270	0.185	0.270	0.290
Total dividend	M€	50.2	31.9	34.6	35.9	35.9	24.6	35.9	38.6
Dividend Yield	%	13.5%	5.5%	3.6%	2.4%	2.5%	1.8%	2.5%	2.9%

Dividend of year N-1 is payed in year N.
Dividend yield = dividend per share/average share price (N-1).
2015: dividend of 0.385€ per share includes an additional dividend of 0.195€ per share (Nov. 2015) as an application of gains accrued in the ABB of treasury stock (5.62%).

### Stock Market



	2016	2017	2018	2019	2020	2021	2022
Qt. of shares traded	10,801,324	19,290,907	14,884,641	9,481,944	13,353,226	12,489,555	19,946,784
Share price (€):							
Maximum	9.899	13.300	12.000	11.520	11.780	12.700	11.360
Average	7.303	11.067	10.604	10.062	9.990	10.992	9.864
Minimum	5.200	8.180	8.370	8.710	7.480	9.860	8.500
Period-end	8.500	10.300	9.000	11.300	11.600	10.220	8.720
Trading Frequency	100.0%	100.0%	100.0%	100.0%	100.0%	100.0%	100.0%
Stock market capitalisation at period-end (M€)	1,131	1,370	1,197	1,503	1,543	1,359	1,160

Source: Euronext | Corticeira Amorim

FY22 AMORIM

53

# **AMORIM**

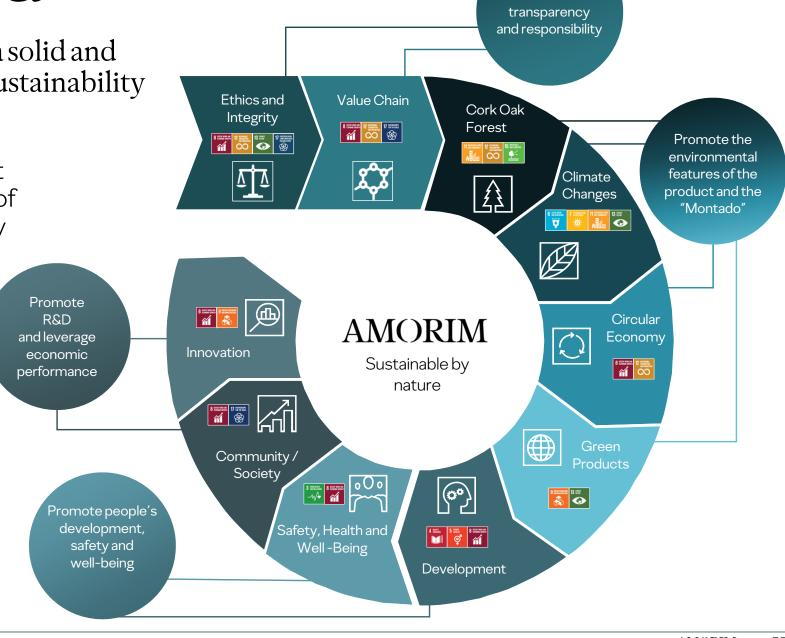
Sustainable by nature

# ESG Strategy

We are committed to a solid and dynamic future with sustainability as the main reference

Sustainable Development Goals are an integral part of our Sustainability Strategy

Our strategy is aligned with 12 Sustainable Development Goals



Promote

## ESG Strategy Goals



#### **Ethics and Integrity**

Act in an appropriate and ethical way, with transparency and responsibility, stimulating competitiveness and the creation of long-term value



#### **Circular Economy**

Apply the principles of circular economy through the reduction of waste, extend the life of materials and regeneration of natural systems



#### Safety, Health and Well-Being

Ensure the safety, health and physical and psychological well-being of all, and promote appropriate work environments



#### Value Chain

Reinforce responsible production and consumption, preferably selecting suppliers that adopt good ESG practices



#### **Green Products**

Maintain a proactive role in developing the already vast scope of application of cork, sustained by the innate properties of the material



### **Community/Society**

Boost economic growth in a sustainable and inclusive manner, ensuring efficient production and decent work for all



#### **Cork Oak Forest**

Preserve the cork oak forest and ecosystem services by increasing knowledge, mobilizing resources and proposing initiatives



#### **Development**

Promote personal and professional development for all



#### Innovation

Support and promote research, development and innovation and foster sustainable solutions



### **Climate Change**

Reduce the environmental impact of operations by adopting renewable, affordable and efficient solutions



# ESG Targets: 2030



100% workers accessing training



**Zero** impact in packaging



**Zero** discrimination



100% waste recovery rate



100% electricity from renewable sources



**Zero** carbon footprint (scope 1 and 2)

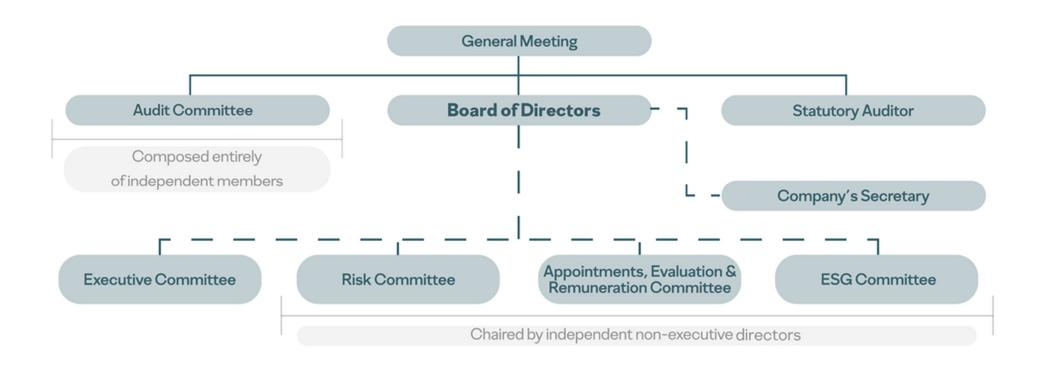


**Zero** work accidents



### Balanced and Agile Governance Model

Anglo-Saxon Model



Elected by the shareholders' General MeetingDesignated by the Board of Directors

FY22 AMORIM 58

### Integrated Management Model

A strategic-operational holding concept that promotes sound corporate frameworks and policies across all BU

Executive Management of each BU composed of highly qualified and independent professional executives

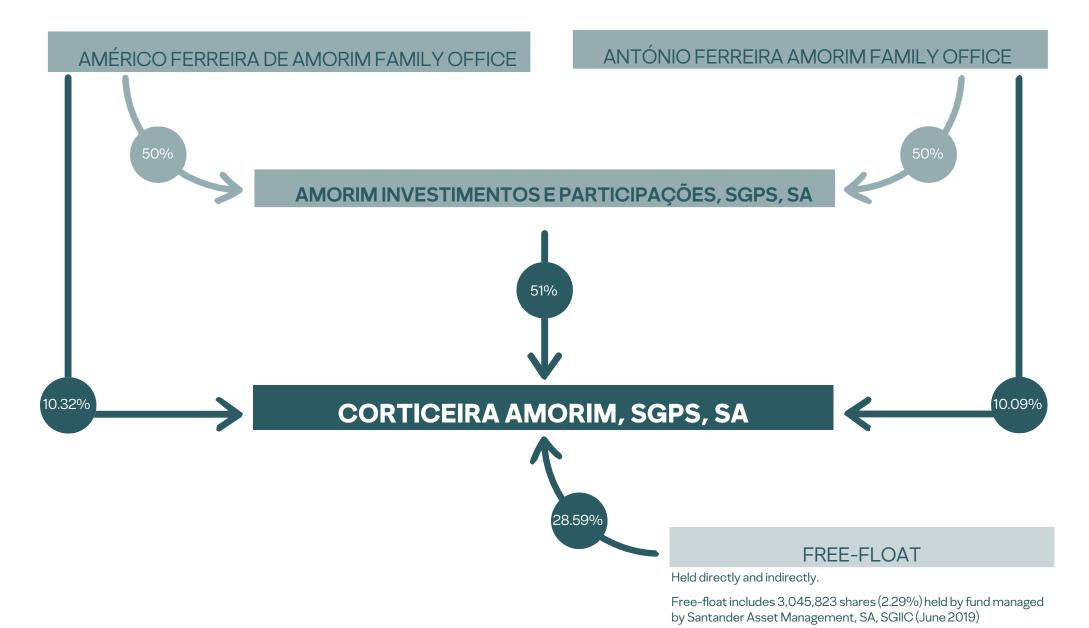
BU's separate Board of Directors, composed of executive and non-executive members, responsible for deciding on all relevant matters for each BU

Board of Directors of Corticeira Amorim responsible for approving strategic initiatives and goals for each BU in close cooperation with the respective Executive Management



FY22

### Shareholder Structure



FY22 AMORIM

60

# Environmental, Social and Economic Impact

The quantified indirect and induced impacts show that impact goes way beyond the financial statements

production multiplier in the Portuguese economy

7x

total net value of the company's contributions to society is over 7x the direct gross value added



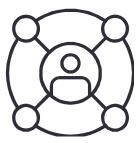
Cork oak forest ecosystem services



Environmental impact



Economic and social impact



**Total Value** 

Environmental, social, economic impact study, EY 2019

## AMORIM

#### Ana Negrais de Matos, CFA

IRO **T** +351227475423 ana.matos@amorim.com

#### Corticeira Amorim, SGPS, S.A.

Rua Comendador Américo Ferreira Amorim, 380 4535-186 Mozelos Portugal

**T**+351227475400 **F**+351227475407 corticeira.amorim@amorim.com

#### Disclaimer:

This document has been prepared by Corticeira Amorim, SGPS, SA and solely for use at the presentation to be made on this date and its purpose is merely of informative nature. By attending the meeting where this presentation is made, or by reading the presentation slides, you acknowledge and agree to be bound by the following limitations and restrictions.

This document contains general information based on management's current expectations or beliefs, which, although based on assumptions deemed appropriate on this date, are subject to several known or unknown and usual or extraordinary factors, risks and uncertainties, which are beyond the control of Corticeira Amorim, SGPS, SA and are difficult or impossible to predict. These factors, risks and uncertainties could cause the information expressed or implied in this presentation to differ materially from the actual results or achievements of Corticeira Amorim. SGPS, SA.

This presentation cannot be considered as advice and should not be treated as such. The information contained in this presentation has not been independently verified by any of our advisors or auditors. Investor and analysts, and generally all recipients of this document, must not rely on the information in this document as an alternative to other sources of information or advice.

To the maximum extent permitted by applicable law, we exclude all express or implied representations, warranties, undertakings and guarantees relating to this document content.

Without prejudice to the generality of the foregoing paragraphs, we do not represent, warrant, undertake or guarantee:

- that the information in this document is absolutely correct, accurate or complete; or
- that the forward-looking statements or the use of this document as guidance will lead to any particular outcome or result;
- that we will update any information included in this presentation, including forward-looking information, opinions or other statements contained herein, either to reflect the mere updating of management's current expectations and beliefs or to reflect any changes in the relevant conditions or circumstances on which these current expectations and beliefs were initially based.

Neither Corticeira Amorim, SGPS, SA nor any of its affiliates, subsidiaries, directors, representatives, employees and/or advisors shall have any liability whatsoever (in negligence or otherwise) for any loss howsoever arising from any use of this document or its contents or otherwise arising in connection with this presentation.

Corticeira Amorim, SGPS, SA does not authorize the distribution or reproduction of this presentation in any form, in whole or in part. Therefore, any person who distributes or reproduces this presentation shall assume full liability for the consequences of such conduct, including in particular, but without limitation, if the same presentation or the information contained therein is made available, in whole or in part, in jurisdictions where its disclosure constitutes a violation of the applicable law or is otherwise not permitted.

This disclaimer will be governed by and construed in accordance with Portuguese law, and any disputes relating to this disclaimer will be subject to the exclusive jurisdiction of the courts of Portugal.

# AMORIM

Sustainable by nature